


Technical Data Data Sheet N0686, Rev. B





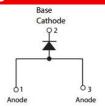
30WQ06FN SCHOTTKY RECTIFIER



Features

- Small foot print, surface mountable
- Low forward voltage drop
- High frequency operation
- Guard ring for enhanced ruggedness and long term reliability
- Green products in compliance with the ROHS directive
- "-A" is an AEC-Q101 qualified device
- Terminals finish: Tin Lead-free plated
- This is a Pb Free Device
- All SMC parts are traceable to the wafer lot
- Additional testing can be offered upon request

Circuit Diagram



Applications

- Disk drives
- Switching power supply
- Converters
- Free-Wheeling diodes
- Reverse battery protection
- Battery charging

Maximum Ratings(limiting values, T_C =25°C unless otherwise specified)

| Characteristics | Symbol | Condition | Max. | Units |
|--|--|------------------------|------|-------|
| Peak Repetitive Reverse Voltage Working Peak Reverse Voltage DC Blocking Voltage | $egin{array}{c} V_{RRM} \ V_{RWM} \ \end{array}$ | - | 60 | V |
| Average Rectified Forward Current | I _{F (AV)} | Tc=147°C, In DC | 3.5 | А |
| Peak One Cycle Non-Repetitive Surge Current | I _{FSM} | 8.3ms, Half Sine pulse | 80 | Α |

Electrical Characteristics:

| Characteristics | Symbol | Condition | Тур. | Max. | Units |
|-----------------------|-----------------|--|--------------|--------------|-------|
| Forward Voltage Drop* | V _{F1} | @ 3A, Pulse, T _J = 25 °C @ 6A, Pulse, T _J = 25 °C | 0.54 0.67 | 0.61 0.76 | V |
| | V _{F2} | @ 3A, Pulse, T _J = 125 °C @ 6A, Pulse, T _J = 125 °C | 0.49 0.60 | 0.53 0.65 | V |
| Reverse Current * | I _{R1} | $@V_R = \text{rated } V_{R,} T_J = 25 ^{\circ}\text{C}$ | 0.01 | 2.00 | mA |
| | I _{R2} | @V _R = rated V _R , T _J = 125 °C | 4 | 30 | mA |
| Junction Capacitance | Ст | $@V_R = 5V, T_C = 25 °C$ $f_{SIG} = 1MHz$ | 175 | 200 | pF |

^{*} Pulse width < 300 µs, duty cycle < 2%

- China Germany Korea Singapore United States
 - http://www.smc-diodes.com sales@ smc-diodes.com •



Technical Data Data Sheet N0686, Rev. B

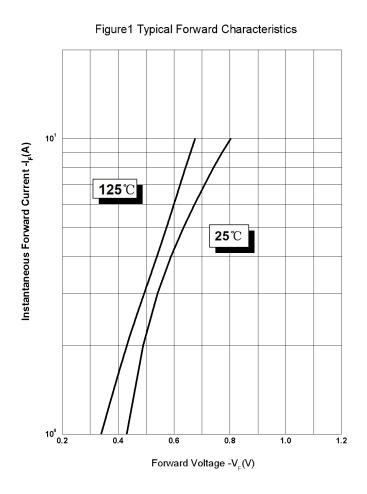




Thermal-Mechanical Specifications:

| Characteristics | Symbol | ool Condition Specification | | Units |
|---|-------------------|-----------------------------|-------------|-------|
| Junction Temperature | TJ | - | -40 to +150 | °C |
| Storage Temperature | T _{stg} | - | -40 to +150 | °C |
| Typical Thermal Resistance Junction to Case | R ₀ JC | - | 1.6 | °C/W |
| Approximate Weight | wt | - | 0.39 | g |
| Case Style | DPAK | | | |

Ratings and Characteristics Curves



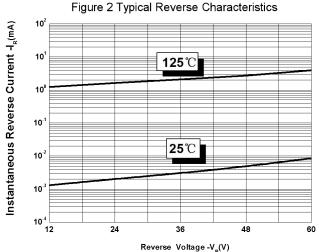
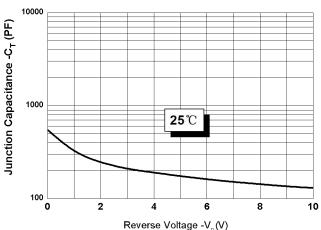


Figure 3 Typical Junction Capacitance



- China Germany Korea Singapore United States
 - http://www.smc-diodes.com sales@ smc-diodes.com •

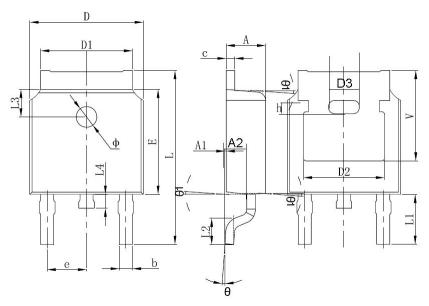


Technical Data Data Sheet N0686, Rev. B





Mechanical Dimensions DPAK



The outline from different package houses may have slight differences. So the outline above is just schematic. The dimensions are controlled per specifications.

| Symbol | Dimensions in millimeters | | | |
|--------|---------------------------|---------|-------|--|
| • | Min. | Typical | Max. | |
| Α | 2.18 | - | 2.39 | |
| A1 | - | - | 0.13 | |
| b | 0.64 | - | 0.89 | |
| С | 0.46 | - | 0.89 | |
| D | 6.35 | - | 6.73 | |
| D1 | 4.95 | - | 5.46 | |
| D2 | 4.32 | - | - | |
| Е | 5.97 | 6.1 | 6.22 | |
| е | 2.29BSC | | | |
| L | 9.4 | - | 10.41 | |
| L1 | 2.90 REF. | | | |
| L2 | 1.4 | 1.52 | 1.78 | |
| L3 | 1.60 REF. | | | |
| L4 | - | - | 1.02 | |
| Ф | 1.1 | _ | 1.3 | |
| Θ | 0° | - | 10° | |
| V | 5.21 | - | - | |

Ordering Information

| Device | Package | Shipping | |
|------------|----------------|----------------|--|
| 30WQ06FN | DPAK (Pb-Free) | 2500pcs / reel | |
| 30WQ06FNTR | DPAK (Pb-Free) | 2500pcs / reel | |

For information on tape and reel specifications, including part orientation and tape sizes, please refer to our tape and reel packaging specification.

Marking Diagram

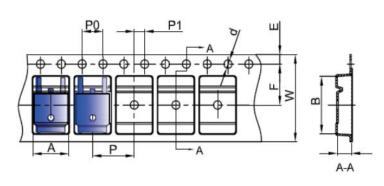


Where XXXXX is YYWWL

SSG = SSG
YY = Year
WW = Week
L = Lot Number

Cautions: Molding resin Epoxy resin UL:94V-0

Carrier Tape & Reel Specification DPAK



| SYMBOL | Millimeters | | |
|---------|-------------|-------|--|
| OTHIBOL | Min. | Max. | |
| Α | 6.80 | 7.00 | |
| В | 10.40 | 10.60 | |
| С | 2.60 | 2.80 | |
| d | Ф1.45 | Ф1.65 | |
| E | 1.65 | 1.85 | |
| F | 7.40 | 7.60 | |
| P0 | 3.90 | 4.10 | |
| Р | 7.90 | 8.10 | |
| P1 | 1.90 | 2.10 | |
| W | 15.90 | 16.30 | |

- China Germany Korea Singapore United States
 - http://www.smc-diodes.com sales@ smc-diodes.com •

30WQ06FN



Technical Data Data Sheet N0686, Rev. B





DISCLAIMER:

- 1- The information given herein, including the specifications and dimensions, is subject to change without prior notice to improve product characteristics. Before ordering, purchasers are advised to contact the SMC Diode Solutions sales department for the latest version of the datasheet(s).
- 2- In cases where extremely high reliability is required (such as use in nuclear power control, aerospace and aviation, traffic equipment, medical equipment, and safety equipment), safety should be ensured by using semiconductor devices that feature assured safety or by means of users' fail-safe precautions or other arrangement.
- 3- In no event shall SMC Diode Solutions be liable for any damages that may result from an accident or any other cause during operation of the user's units according to the datasheet(s). SMC Diode Solution assumes no responsibility for any intellectual property claims or any other problems that may result from applications of information, products or circuits described in the datasheets.
- 4- In no event shall SMC Diode Solutions be liable for any failure in a semiconductor device or any secondary damage resulting from use at a value exceeding the absolute maximum rating.
- 5- No license is granted by the datasheet(s) under any patents or other rights of any third party or SMC Diode Solutions.
- 6- The datasheet(s) may not be reproduced or duplicated, in any form, in whole or part, without the expressed written permission of SMC Diode Solutions.
- 7- The products (technologies) described in the datasheet(s) are not to be provided to any party whose purpose in their application will hinder maintenance of international peace and safety nor are they to be applied to that purpose by their direct purchasers or any third party. When exporting these products (technologies), the necessary procedures are to be taken in accordance with related laws and regulations..